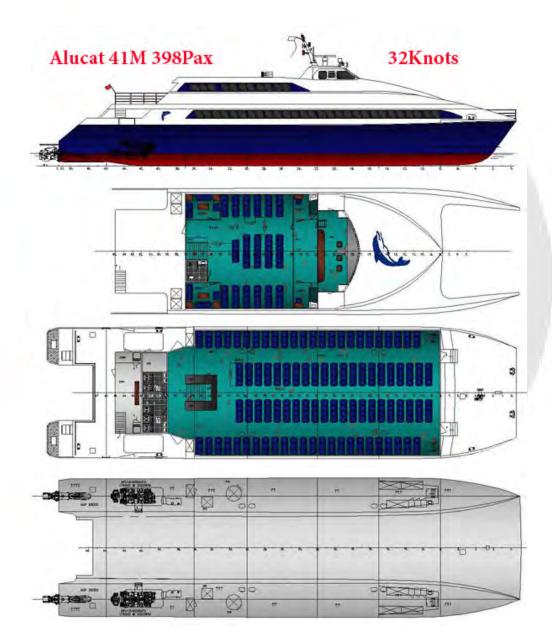
Tel: UK: +44 (0)208 133 9203 +44 (0)745 238 4267 USA: +1 (206) 866 5730 AUSTRALIA: +61 (08) 6102 0192 NIGERIA: +234 (0) 703 883 3437 +234 (0) 816 265 1068 Vmail & Fax:- +44 (0) 207 681 1505 Skype:- Alunow

### New Fast Ferry Concepts

The following concept/design samples are provided to allow/assist our clients to choose the vessel(s)that meet their requirements and once the commissioned design is approved to be built by the AluminumNow Group.




Suite 405, Henry House, 275 New North Road, London Ni 7AA, England, UK


Email:- <u>enquiries@aluminumnow.com</u> Web:- <u>www.aluminumnow.com</u>, <u>www.aluminumnowturkey.com</u>, <u>www.nigeriashipbuilding.com</u>, <u>www.aluminumnowegypt.com</u>, <u>www.green-tug.com</u>, <u>www.patrolboats-africa.com</u>, <u>www.aluminumnownigeria.com</u>

# Alucat 36m

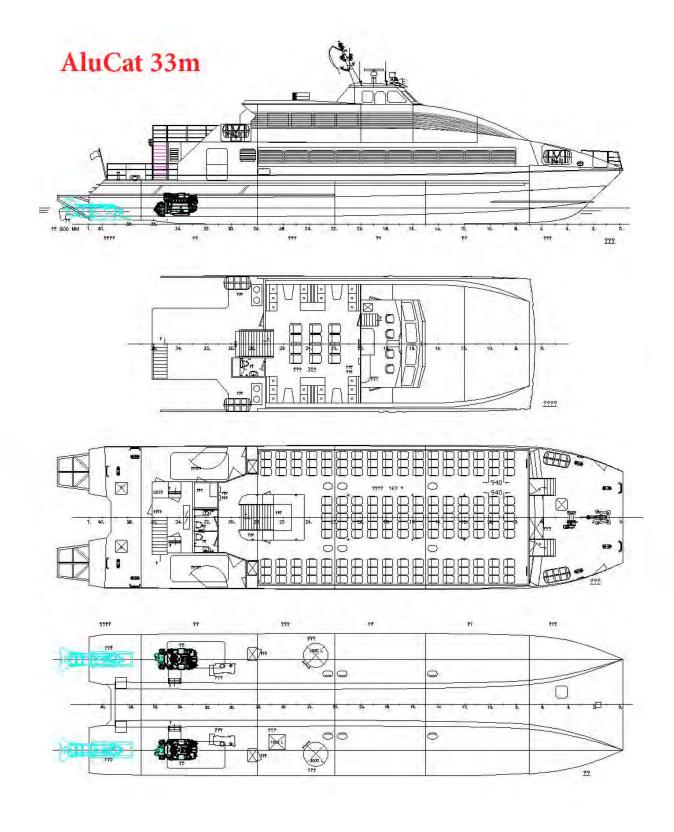
## 28 to 34 Knots



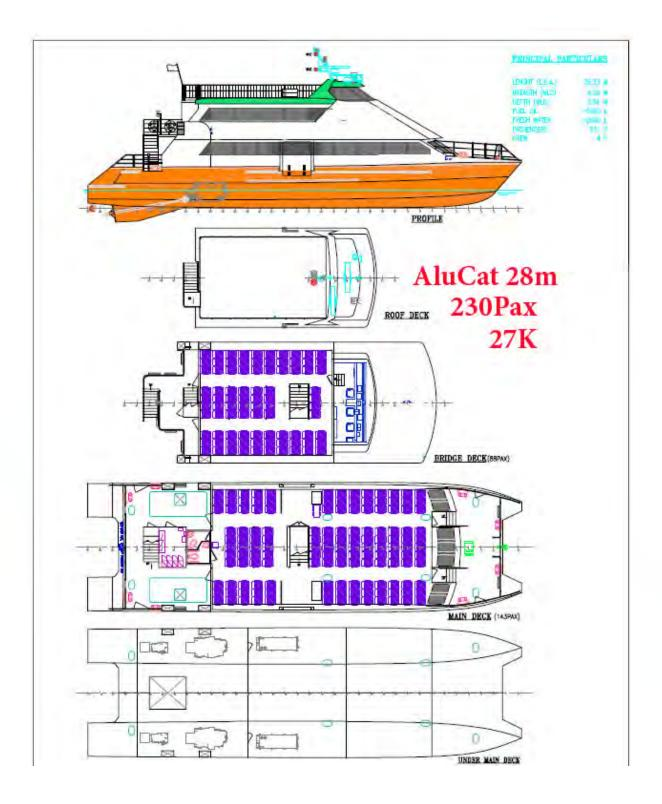
aluminumnow Reviews Solutions P


















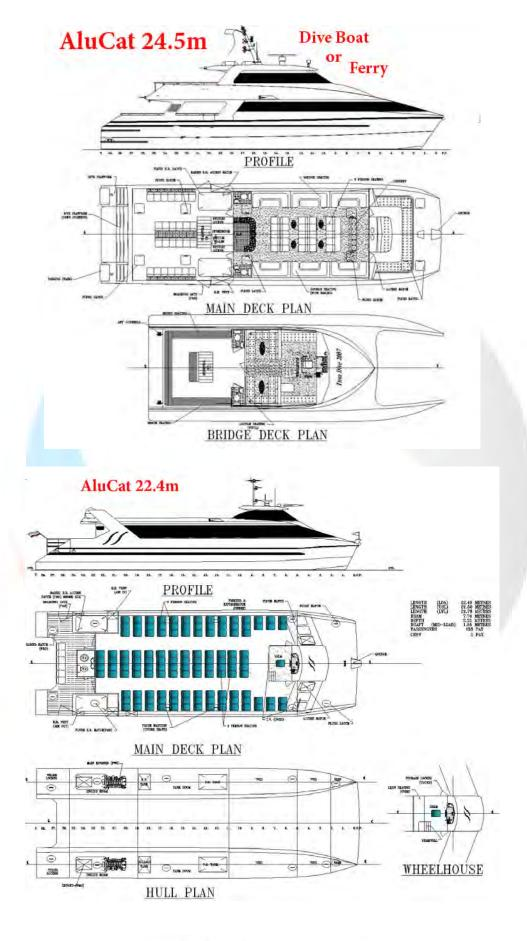
Aluminium Passenger Catamaran
As required
Sydney Australia
Commercial Marine Consulting Services
24.92 Metres
23.83 Meters
7.76 Metres
1.40 Metres
Aluminium
2 x Cummings N143M 525 hp each
2 x ZF322A
2 x 28.5" 5 bladed
Raymarine
3000 litres
27 knots
24 knots
Max 196





Seating Suggestions









Length overall	19.4 m
Maximum speed	28 kt
Operational speed	24 kt
Passengers	120
Crew	4
Fuel capacity	8000 litres
Propulsion	2 x 700HP to 900HP



Clean Entry



#### 17.4m Fast Ferry \* Pleasure Yacht \* Day Cruise \* Whale Watch



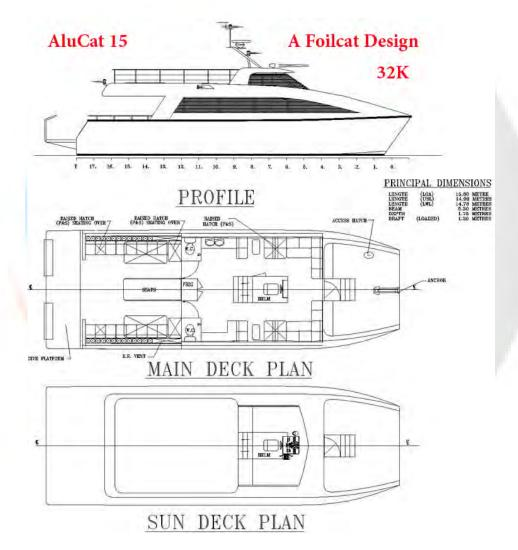
Length overall	17.4 m
Length waterline	16.6 m
Beam	6.5 m
Draught	1.35 m
Displacement, full load	35 T
Maximum speed	26 kt
Operational speed	22 kt
Passengers	80
Fuel capacity	2 x 1000 litres
Water capacity	1 x 4000 litres
Propulsion	2 x 230 kw Cummins

The designs on these pages are provided by Sea Speed Designs of Australia

All our builds at AluminumNow Group associated shipyards are semi-custom to meet our clients as per specifications, equipment, engine and drive systems including classification and local regulations in country concerned always taking into account conditions in area of operation.







Pleasure \*Fast Ferry \* Crew Boat





#### 13 Meter Crew/Ferry

This 13 metre crew boat has a top speed of 27 knots with 25 passengers with cruise at 25 knots. Powered by twin 480 hp marine diesels driving Waterjets this vessel has a draft at only 500mm making it an extremely useful shallow water vessel. Boat can be beached.



